



# Navigating the Addiction Medicine Education Portal



## Table of Contents

<b>How to Login to Your ABAM Diplomate Account.....</b>	<b>2</b>
<b>Navigating Your ABAM Account.....</b>	<b>4</b>
<b>Navigating The Addiction Medicine Education Portal.....</b>	<b>5</b>
<b>Two Ways to Access the Portal .....</b>	<b>5</b>
<b>How to Search for an Activity and Filter Course List .....</b>	<b>7</b>
<b>Course Filter and Searching for an Activity.....</b>	<b>7</b>
<b>How to Earn Credit with SAMs .....</b>	<b>8</b>
<b>How to View and Access Additional Addiction Medicine Educational Activities.....</b>	<b>9</b>
<b>How to Self-Report CME.....</b>	<b>10</b>
<b>How to View Your Earned CME Certificates in the New Portal.....</b>	<b>10</b>
<b>Two Ways to View Your Transcript .....</b>	<b>11</b>
<b>Option 1 – Addiction Medicine Education Portal .....</b>	<b>11</b>
<b>Option 2 – ABAM MY ACCOUNT .....</b>	<b>12</b>
<b>Need Assistance .....</b>	<b>12</b>

## How to Login to Your ABAM Diplomate Account

The Addiction Medicine Education Portal and account information are housed with the ACAAM management system. Please take note your profile is accessed through ACAAM.org, as well as your renewal fee will appear as an ACAAM charge on your credit card statement.

1. Go to ABAM's website ([www.abam.net](http://www.abam.net)) and click on 'Diplomate Login' under Quick Links, which will direct you to the ACAAM Login Page: <https://acaam.memberclicks.net/login#/login>



**American Board of Addiction Medicine**

About Find a Physician Addiction Medicine Certification TraCC Contact Us

# Review Current TraCC Requirements

Science, Skill, and Compassion

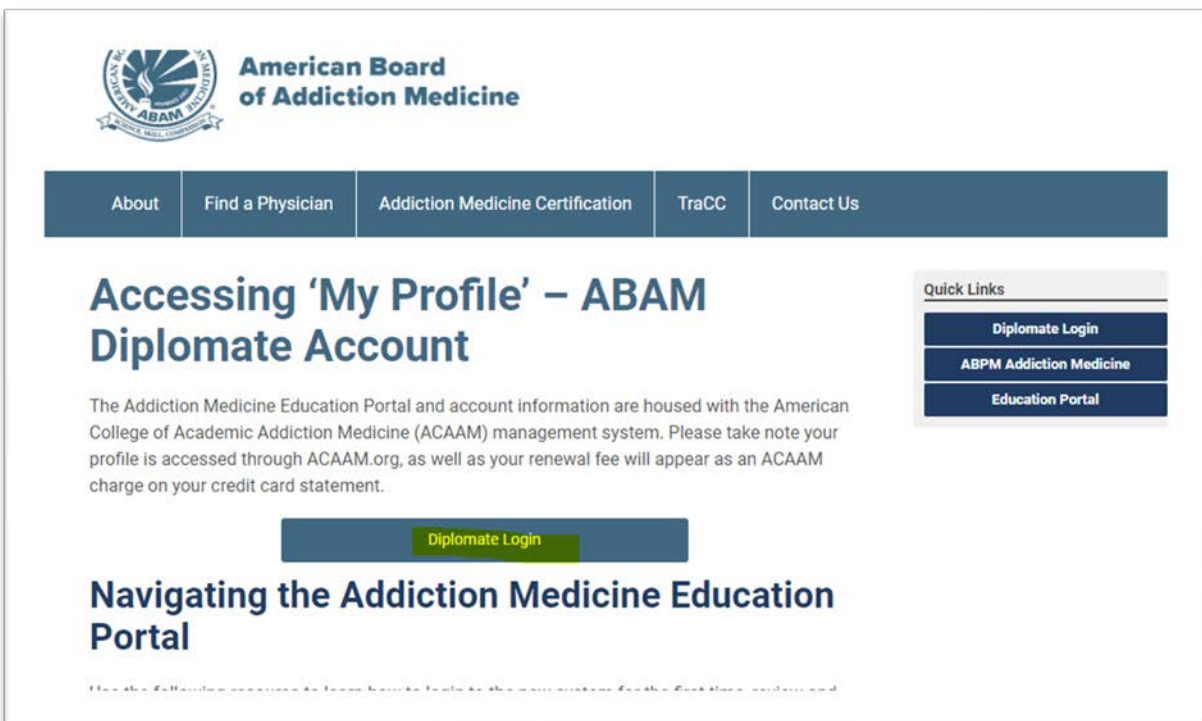
Quality Healthcare, Public Trust, and Setting the Standards in Addiction Medicine:

The American Board of Addiction Medicine (ABAM) provides assurance to the American public that

Quick Links

- Diplomate Login**
- ABPM Addiction Medicine

2. Click 'Diplomate Login'



**American Board of Addiction Medicine**

About Find a Physician Addiction Medicine Certification TraCC Contact Us

## Accessing 'My Profile' – ABAM Diplomate Account

The Addiction Medicine Education Portal and account information are housed with the American College of Academic Addiction Medicine (ACAAM) management system. Please take note your profile is accessed through ACAAM.org, as well as your renewal fee will appear as an ACAAM charge on your credit card statement.

**Diplomate Login**


### Navigating the Addiction Medicine Education Portal

The following resources are available to help you navigate the system for the first time, and

Quick Links

- Diplomate Login**
- ABPM Addiction Medicine
- Education Portal

- You will be directed to the ACAAM Login Page:



About   Membership   Fellowship Resource Center

[Join Now](#)

Please note: If you are an ABAM Diplomate or Portal Subscriber you already have an account in this new system. Your username is the primary email address on file with ABAM/ACAAM. First-time users in this new system do need to set up a new password using the 'Reset Password' process. Select 'Reset Password' below to begin the process.

Username

Password

[Retrieve Username](#) | [Reset Password](#)

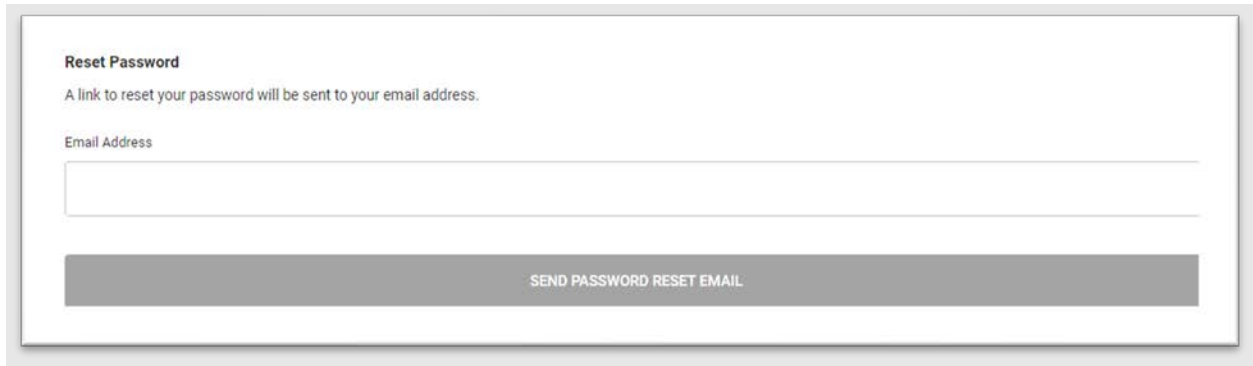
☐ Keep me logged in

LOG IN

*Note: you may also go to <https://addictioncme.org> and click on Login on the top right of the page to be directed here.*



3. Click 'Reset Password' and follow the steps below if you have NEVER set up an account in the new system, otherwise proceed with your login.



**Reset Password**

A link to reset your password will be sent to your email address.

Email Address

SEND PASSWORD RESET EMAIL

4. Enter your primary email address on file with ABAM and click 'SEND PASSWORD RESET EMAIL'
  - If you do not know your primary email or do not receive the reset password email, please contact Member Services for further assistance at: 301.656.3880 or [abam@abam.net](mailto:abam@abam.net).
5. From the email, click the link to reset your password
  - You will be redirected to the reset password page on the ACAAM.org website



Enter Password

Show Hide

Repeat Password Again

Show Hide

Password Guidelines

- Password is not the username
- Password is 10 characters or more
- Password is unique

Password Strength

PROCEED WITH THIS PASSWORD

6. Enter a password and click 'PROCEED WITH THIS PASSWORD'


## Navigating Your ABAM Account

Upon logging in, you will be directed to your account welcome page.

The Addiction Medicine Education Portal and account information are housed with the ACAAM management system. Please take note your profile is accessed through ACAAM.org, as well as your renewal fee will appear as an ACAAM charge on your credit card statement.

From here you may access:

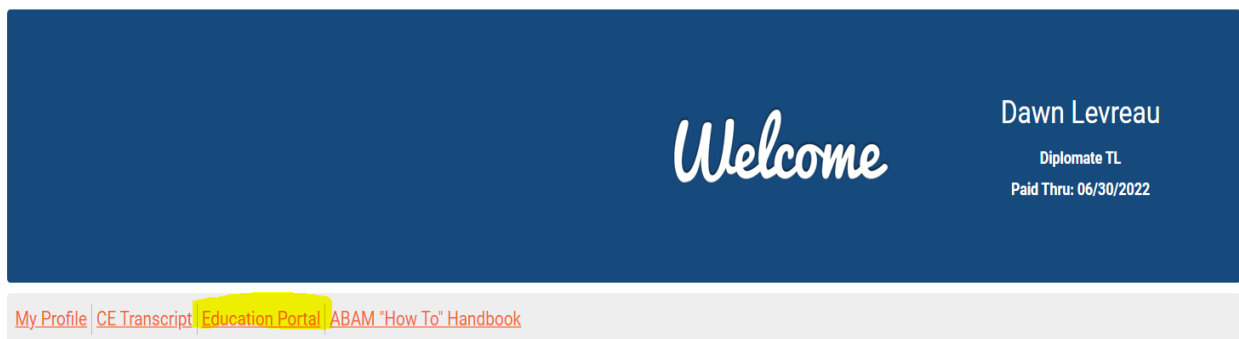
- Your profile – be sure to review and update as needed
- CE Transcript
- Education Portal
- Diplomate Renewal Form (during renewal period only)



## Navigating The Addiction Medicine Education Portal

### Two Ways to Access the Portal

1. Access the Education Portal from your ABAM Account Welcome Page



### Welcome to My Profile

2. Go directly to the Education Portal: <https://addictioncme.org>
  - If not logged in, click login on the top right



- You will be redirected to the ACAAM login page.

The Addiction Medicine Education Portal and account information are housed with the ACAAM management system. Please take note your profile is accessed through ACAAM.org.



[Join Now](#)

Please note: If you are an ABAM Diplomate or Portal Subscriber you already have an account in this new system. Your username is the primary email address on file with ABAM/ACAAM. First-time users in this new system do need to set up a new password using the 'Reset Password' process. Select 'Reset Password' below to begin the process.

Username

Password

[Retrieve Username](#) | [Reset Password](#)

☐ Keep me logged in

LOG IN

- Enter your username and password and click 'LOG IN'
  - You will be redirected back to the Education Portal
- Upon returning to the portal, you will be able to access the SAMs, ADePT, additional educational activities, 'MY COURSES', and 'MY CERTIFICATES'



## The Addiction Medicine Education Portal

The American College of Academic Addiction Medicine provides the highest quality, evidence-based CME in addiction medicine. Free of industry influence our offerings advance medical practice in addiction prevention and treatment through training and education.

All the activities offered here have been developed or vetted by addiction medicine fellowship directors and academic faculty experts.

Use 'COURSE LIST' to find a specific activity (eg, didactic series, SAMs, ADePT, Open Access Material, etc.).

The 'Other Additional Activity', AR-DEI Didactic Series sessions, as well as the Epidemiology of Substance Use Disorder Didactic Series session are Open Access and available to anyone with an ACAAM account. [Click here](#) to create a guest account.

### Our latest courses

#### OTHER ACTIVITY

In-Person/Live - 2022 Ohio Society of Addiction Medicine Annual Meeting (Up to 6 CME)

#### OTHER ACTIVITY

On-Demand & Live - 2022 AAAP Advanced Addiction Psychopharmacology

#### ADEPT

UNDER CONSTRUCTION - 2022 ADEPT

Available beginning May 5, 2022... revised version of ADePT available. An

#### DIDACTIC SERIES

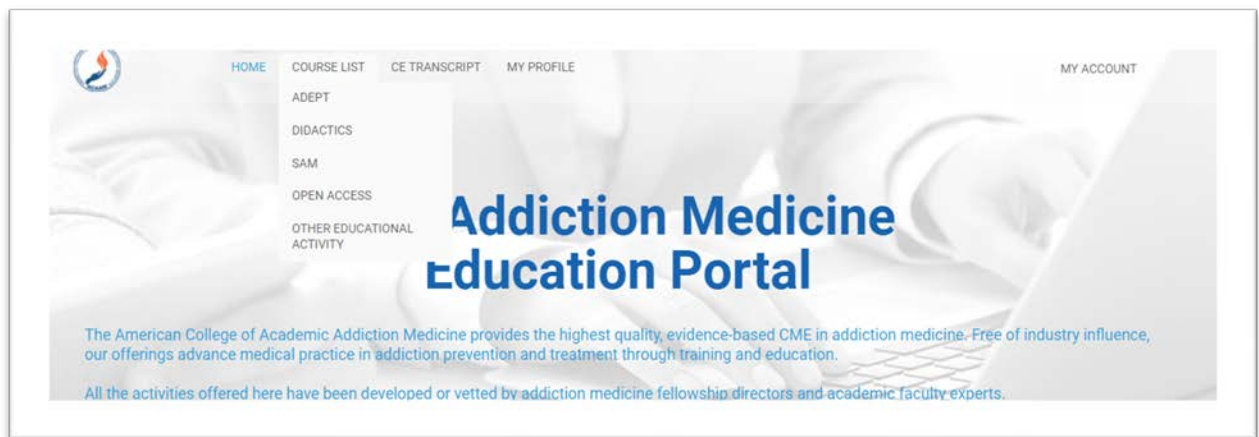
May 4: AR-DEI, Opioid Response Network - Systemic Racism and Substance Use Disorder:



## How to Search for an Activity and Filter Course List

### Course Filter and Searching for an Activity


1. After logging into the Education Portal, select 'COURSE LIST' drop-down menu and select the activity you are searching for. This will filter what you see on your screen.



2. If there is a particular activity you are searching for, enter the activity and select 'SEARCH'



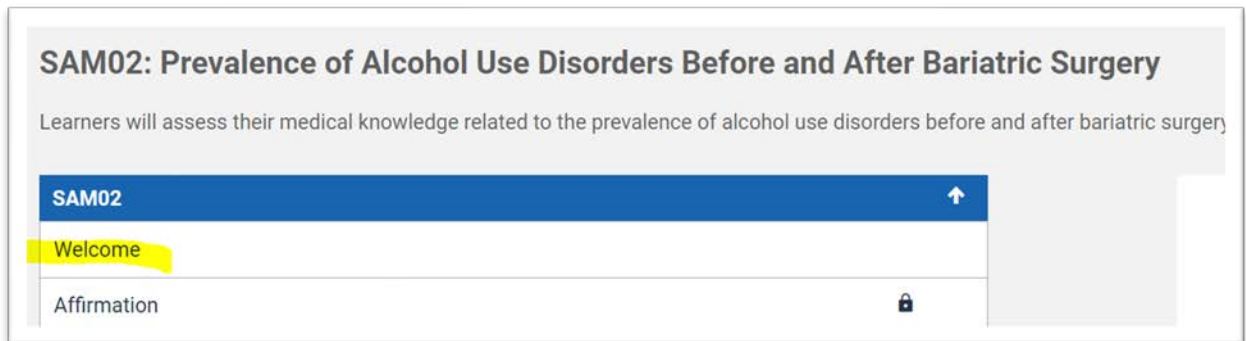
3. Search function returns your entered activity





## How to Earn Credit with SAMs

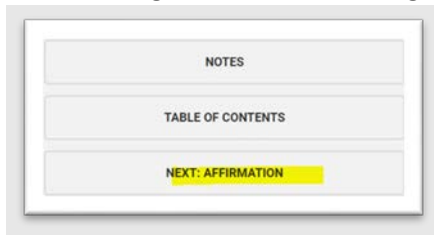
1. After logging into the Education Portal, choose your SAM activity and click 'VIEW'
2. Click 'Welcome'



- The SAM package will be added to your account. This action will unlock access to the journal article and assessment.

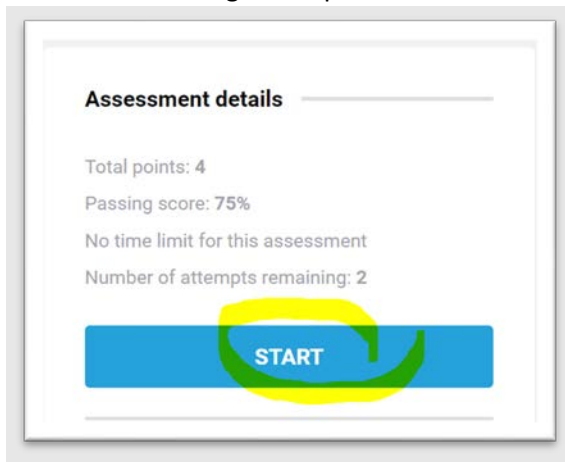


3. After reading the welcome message, click 'NEXT: AFFIRMATION' from the right menu

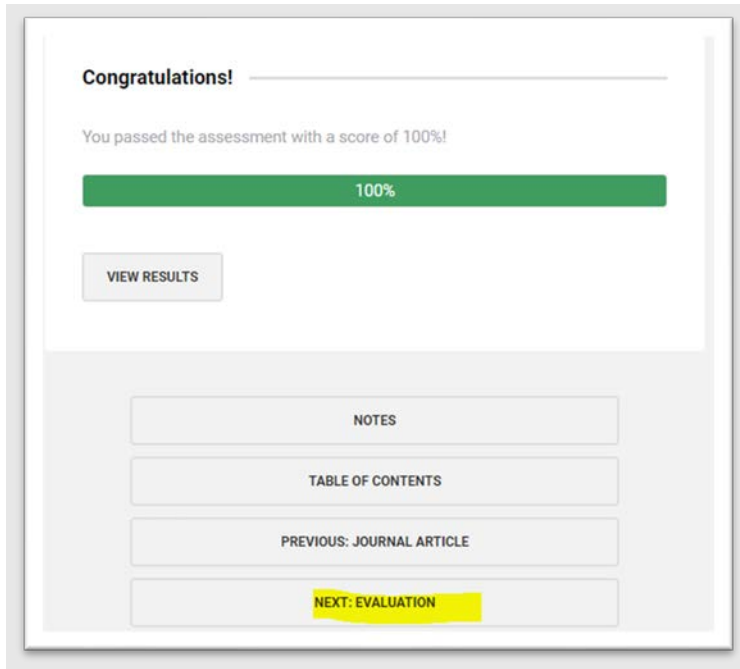


4. Read the affirmation carefully as proceeding further assumes your agreement.
5. Once you've read the affirmation, click 'NEXT: JOURNAL ARTICLE' from the right menu
6. Click on the link to the article
  - The article will open in a new tab
7. Once you've thoroughly read the article, return to the Education Portal and click 'NEXT: ASSESSMENT' from the right menu

- Click 'START' to begin the quiz



- After you've passed the quiz, you will have to complete an evaluation of the session to earn your credit and access the certificate. To start the evaluation, click 'NEXT: EVALUATION'.

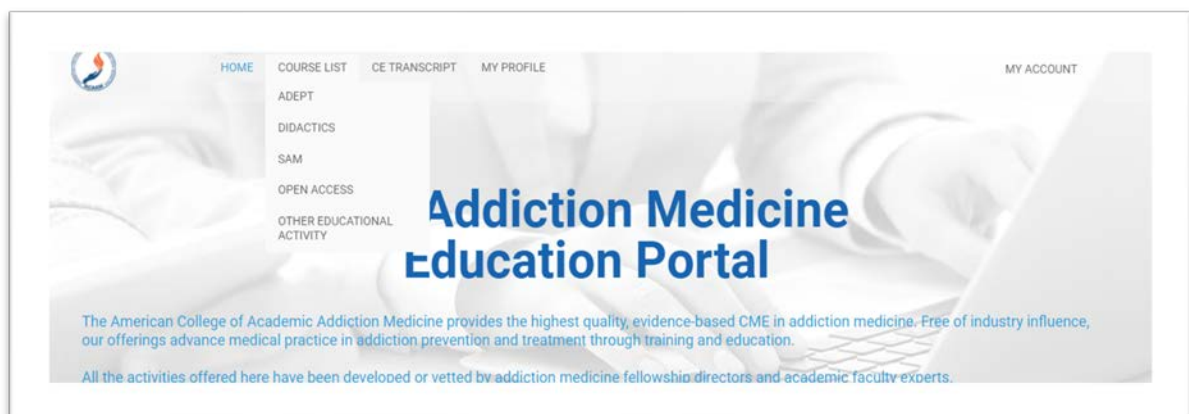


- Click 'START' in the right menu to begin the evaluation

- Once all the evaluation questions are answered, your certificate will be issued via email and stored in your 'MY CERTIFICATES'

## How to View and Access Additional Addiction Medicine Educational Activities

- After logging into the Education Portal, select 'COURSE LIST', 'OTHER EDUCATIONAL ACTIVITY'



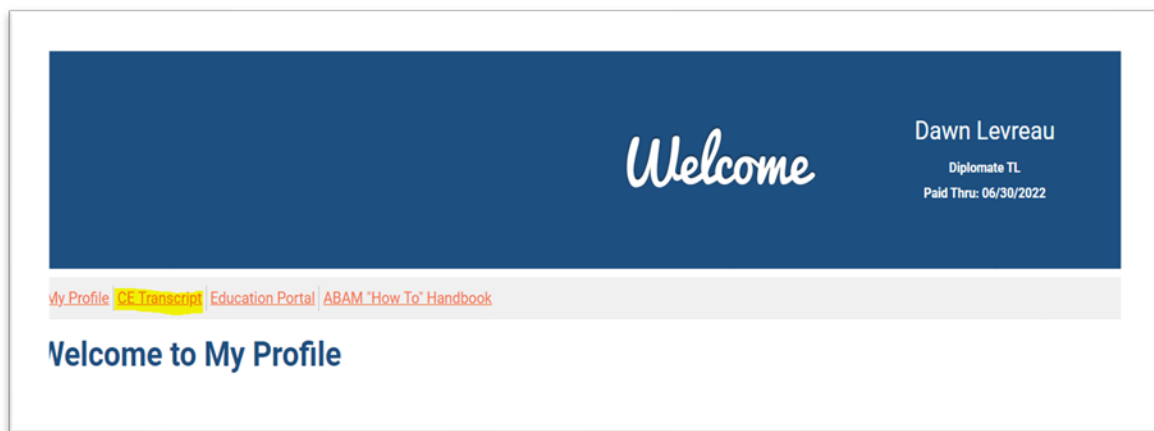
2. View additional addiction medicine education activities. Additional cost may apply due to copyright restrictions from external educational providers. All the activities offered have been developed or vetted by addiction medicine fellowship directors and academic faculty experts. The activity list will change periodically based on the program date and CME expiration date.

## How to Self-Report CME

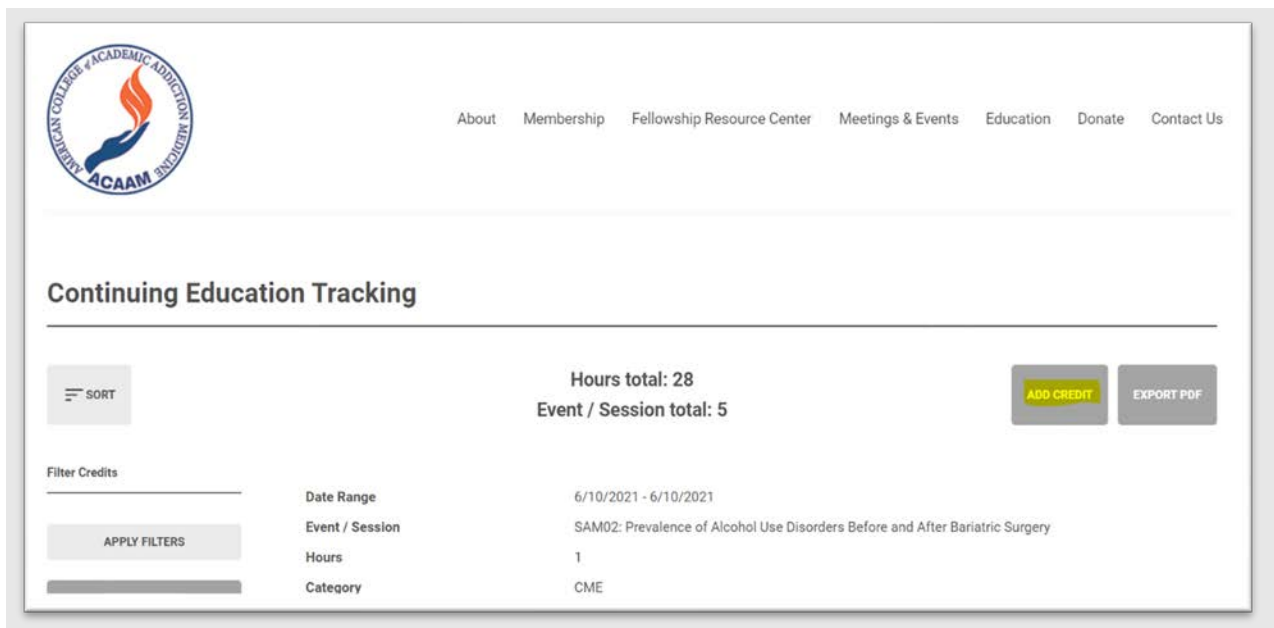
1. Go to [www.acaam.org](http://www.acaam.org)

The Addiction Medicine Education Portal and account information are housed with the ACAAM management system. Please take note your profile is accessed through ACAAM.org.

2. Login
  - You will be redirected to your account information area
3. Click 'CE Transcript' under the Welcome banner



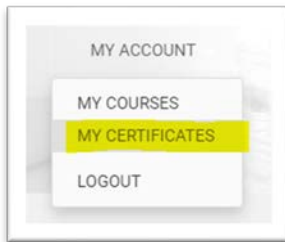
4. Click 'ADD CREDIT'



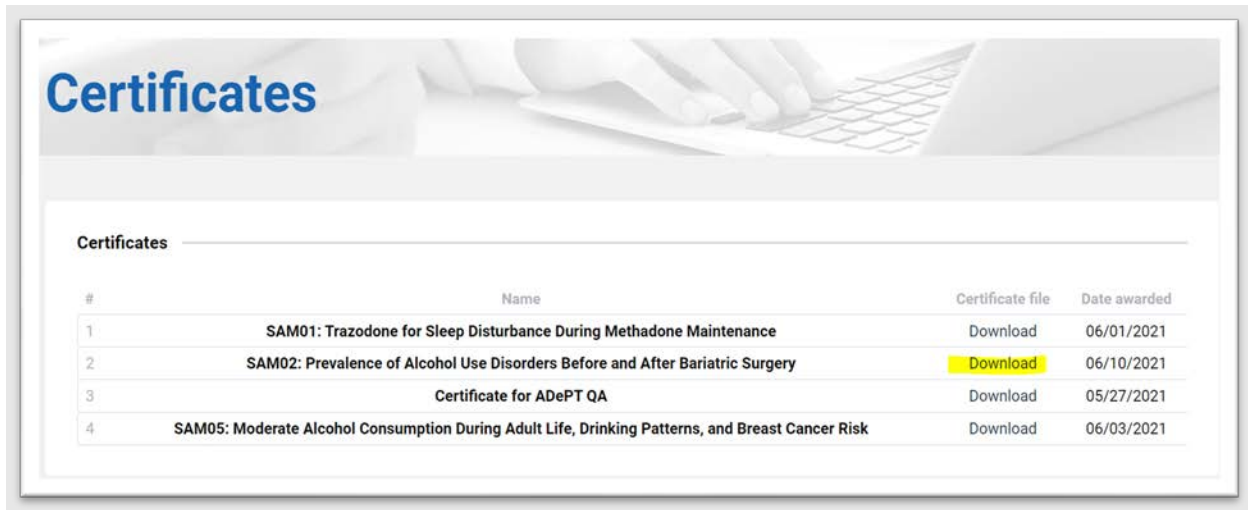
## How to View Your Earned CME Certificates in the New Portal

1. Go to the Education Portal <https://addictioncme.org>
2. Login

3. Click 'MY ACCOUNT' in the top right, and select 'MY CERTIFICATES'



4. From this page you may download a copy of your certificate



## Two Ways to View Your Transcript

### Option 1 – Addiction Medicine Education Portal

1. Go to the Education Portal: <https://addictioncme.org>
2. Login
3. Click 'CE TRANSCRIPT' from the top menu



- You will be redirected to your Continuing Education Tracking page on ACAAM.org

The Addiction Medicine Education Portal and account information are housed with the ACAAM management system. Please take note your profile is accessed through ACAAM.org.

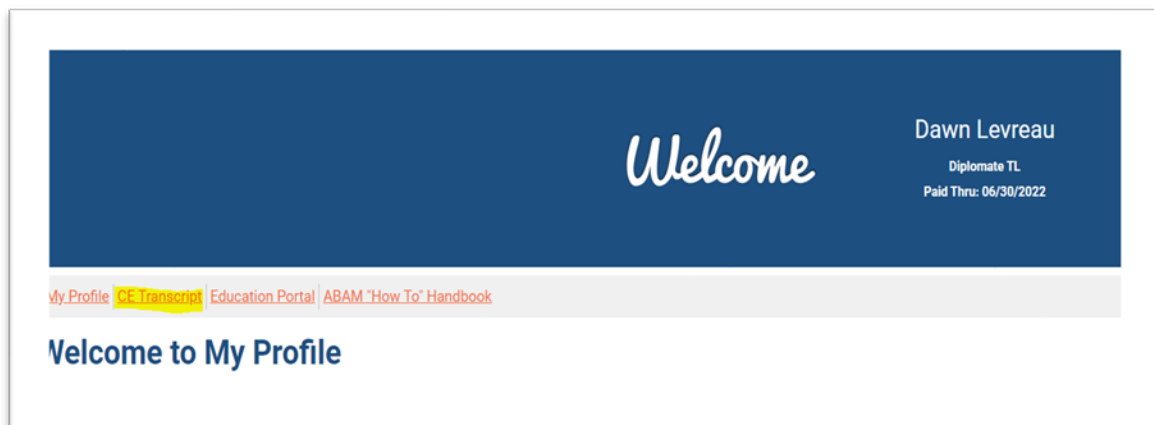


## Option 2 – ABAM MY ACCOUNT

1. Go to ABAM's website ([www.abam.net](http://www.abam.net)) and click on 'Diplomate Login' under Quick Links, which will direct you to the ACAAM Login Page: <https://acaam.memberclicks.net/login#/login>

The Addiction Medicine Education Portal and account information are housed with the ACAAM management system. Please take note your profile is accessed through ACAAM.org.

2. Login
  - You will be redirected to your account information area
3. Click 'CE Transcript' under the Welcome banner
  - You will be redirected to your continuing education transcript



## Need Assistance

Contact a team member at [abam@abam.net](mailto:abam@abam.net) or 301-656-3880.